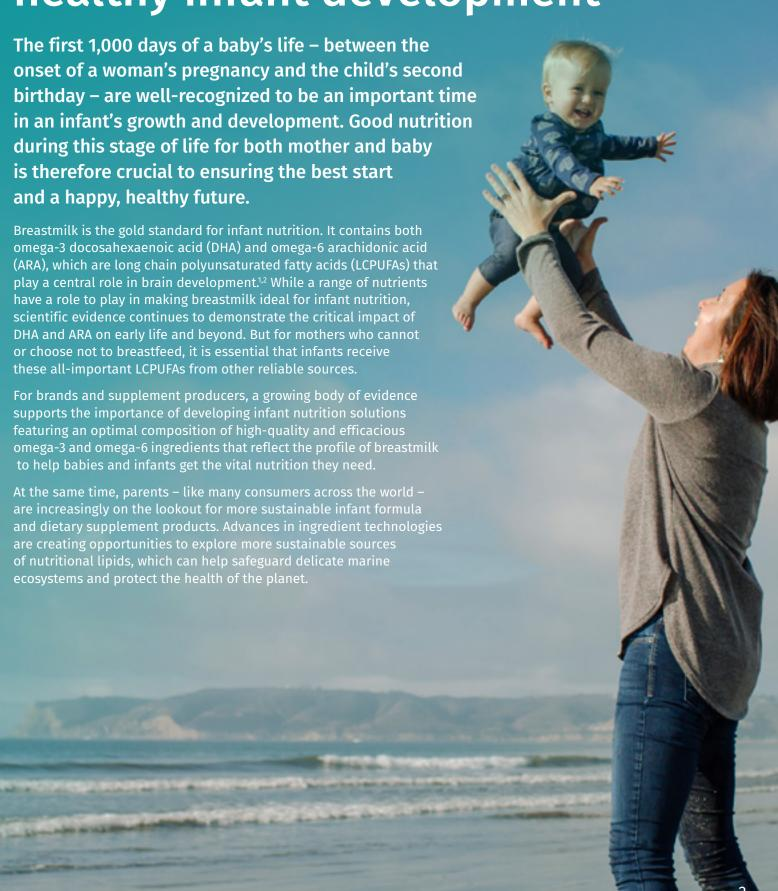


Nutritional lipids for healthy infant development



Why should infant nutrition solutions contain a combination of DHA and ARA?

DHA and ARA and are important dietary fatty acids that offer multiple health benefits throughout the life cycle. Both nutrients accumulate in the brain and are key components of cell membrane phospholipids that play a critical role in cell division, differentiation and signaling.^{3,4,5,6,7} For babies and infants, their impact is particularly prominent, and a growing body of research shows the unique benefits DHA and ARA offer when used together in infant nutrition.



Cognitive development

DHA is the main omega-3 fatty acid in the brain, representing 97% of total omega-3 fats present. Studies suggest that DHA has a positive impact on a child's brain development, including mental adaptability and problem solving, as well as attention and information processing. 9,10,11,12 ARA, on the other hand, constitutes around 48% of the omega-6 fatty acids in the brain. DHA and ARA are both critical to overall brain health throughout life, supporting almost every area of brain function as a child grows.



Visual development

DHA is the most abundant omega-3 fatty acid in the retina of the eye, representing about 93% of its omega-3 content. Together, DHA and ARA have been shown to have positive effects on visual development when provided in efficacious levels during pregnancy and throughout infancy. He but for babies born prematurely, it isn't always possible to obtain the required intake of these nutrients before birth. In fact, research shows that pre-term babies have lower levels of DHA and ARA, which increases the risk of developing retinopathy of prematurity (ROP) – an eye disease caused by abnormal development of the blood vessels in the retina. However, studies show that supplementation with both DHA and ARA can effectively reduce the risk of severe ROP by 50%, demonstrating the incredible potential of these nutrients for ensuring the best start in life.

Striking the right balance between DHA and ARA requirements

While their impact in cognitive and visual development is particularly well-recognized, DHA and ARA are also vital for immune system development and function during infancy, and ARA promotes healthy bone formation, blood flow and blood vessel function.^{17,18,19} Because these myriad benefits are derived from a combination of DHA and ARA, infant nutrition experts recommend using both nutritional lipids to support proper growth during this critical window of development.^{20,21,22,23,24}

Approximately 25-50% of people in Europe, Asia and Oceania and up to 97% of the Latin American population carry a variation in the fatty acid desaturase (FADS) gene that limits their ability to synthesize DHA and ARA. ARA synthesis is disproportionately affected with up to 28% of the variation in ARA blood levels attributed to FADS polymorphisms. Due to low enzymatic activity levels in the first months of life, infants – especially those carrying variations of the FADS genes – are unable to supply their own DHA and ARA needs from precursors linoleic acid (LA) and α -linoleic acid (ALA). To meet their nutritional requirements for optimal growth and development, it is vital that infants receive enough DHA and ARA, alongside the LCPUFA precursors LA and ALA.

Infant and follow-on formula currently marketed in many parts of the world are sometimes supplemented with higher levels of DHA than are typically found in breastmilk, while ARA is completely omitted. Although many studies have evaluated clinical outcomes associated with DHA and ARA supplemented infant formula, there is a lack of clinical research regarding the safety and suitability of infant and follow-on formula with DHA but not ARA.^{27, 28, 29, 30}

To ensure that infant nutrition products are safe and effective, internationally recognized pediatric and nutrition specialists have therefore called for the inclusion of both DHA and ARA in infant and follow-on formula in a ratio of 1:1 to 1:2 to mirror the composition of these components in breastmilk.

Meeting infant nutrition needs, sustainably

Omega-3s and omega-6s are clearly crucial for healthy infant development. At the same time, however, today's eco-conscious consumers want options that are good for their health and good for the planet. But not all solutions can deliver on both fronts.

Dive into sustainable lipid innovation

Traditionally, omega-3s like DHA have been derived from fish oil, which has contributed to major overfishing challenges and a decline in entire ocean ecosystems. This, combined with a rapidly growing global population, climate change and environmental shifts, is putting immense strain on the world's finite resources – driving the need for omega-3s derived from more planet-friendly sources. And consumers are proactively seeking vegetarian sources of omega-6s too.

This growing demand is creating an urgent need for more sustainable omega-3 and omega-6 sources. Alternative vegetarian sources have become a top priority for brands looking to innovate sustainably. DSM's enhanced *life's™* portfolio, including *life'sDHA®* and *life's™ARA*, is sourced with sustainability in mind – offering potent solutions that also support the health of the planet.



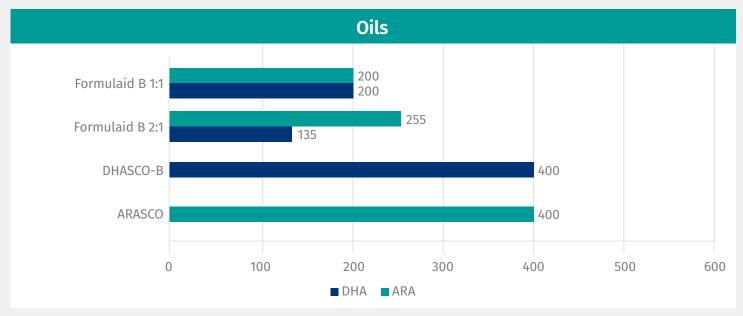
Grow your sales with purpose-led products

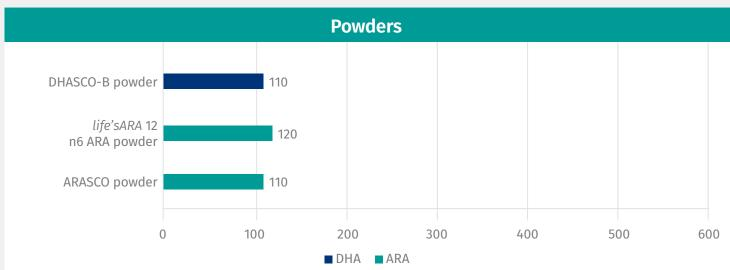
DSM's enhanced *life's™* portfolio offers vegetarian, fermented ingredients that deliver the health benefits of both DHA and ARA – offering the essential building blocks needed to create a healthy future for infants. These clinically studied nutritional lipids are sustainably sourced and come in non-GMO, solvent-free and natural triglyceride oil and powder forms that are free from environmental and marine contaminants.



life's[™] portfolio for infant nutrition

DHA or ARA content (expressed as mg of fatty acid/gram)







References

- Brenna J et al., 'Docosahexaenoic and arachidonic acid concentrations in human breast milk worldwide', Am J Clin Nutr., vol. 85, no. 6, pg. 1457-1464, 2007.
- Fu Y et al., 'An updated review of worldwide levels of docosahexaenoic and arachidonic acid in human breast milk by region', Public Health Nutr., vol. 19, no. 15, pg. 2677-2687, 2016.
- 3. Küllenberg D et al., 'Health effects of dietary phospholipids', Lipids Health Dis, vol. 11, no. 3, 2012.
- Garg P et al., 'Role of DHA, ARA, & phospholipids in brain development: An Indian perspective', Clinical Epidemiology and Global Health, vol. 5, no. 4, pg. 155-162, 2017,
- 5. Hadley KB et al., 'The Essentiality of Arachidonic Acid in Infant Development', Nutrients, vol. 8, no. 4, 216, 2016.
- 6. Salem N et al., 'Arachidonic acid in human milk', Nutrients, vol. 12, no, 3, 626, 2020.
- Colombo J et al., 'Docosahexaenoic acid (DHA) and arachidonic acid (ARA) balance in developmental outcomes', Prostaglandins Leukot Essent Fatty Acids, vol. 512, pg. 52-56, 2017.
- Martinez M., 'Tissue levels of polyunsaturated fatty acids during early human development', J Pediatr, vol. 120, no. 4, pg. S129-1238, 1992.
- EFSA NDA Panel (EFSA Panel on Dietetic Products, Nutrition and Allergies), 'Scientific Opinion on the substantiation of a health claim related to DHA and contribution to normal brain development pursuant to Article 14 of Regulation (EC) No 1924/2006', EFSA Journal, vol. 12 no. 10, pg. 3840, 2014.
- Colombo J. et al., 'Long-term effects of LCPUFA supplementation on childhood cognitive outcomes', Am J Clin Nutr., vol. 98, no. 2, pg. 403-12, 2013.
- 11. Op. Cit. (Colombo J et al., 2017).
- 12. Birch E. et al., 'The DIAMOND (DHA intake and measurement of neural development) study: a double-masked, randomized controlled clinical trial of the maturation of infant visual acuity as a function of the dietary level of docosahexaenoic acid' Am J Clin Nutr., vol. 91, no.4, pg. 848–859, 2010.
- 13. Op. Cit. (Martinez M., 1992).
- Lien E. L. et al., 'DHA and ARA addition to infant formula: current status and future research directions', Prostaglandins Leukot Essent Fatty Acids, vol. 128, pg. 26-40, 2018.
- Hellström A, Nilsson AK, Wackernagel D, et al. Effect of Enteral Lipid Supplement on Severe Retinopathy of Prematurity: A Randomized Clinical Trial. JAMA Pediatr. 2021.
- 16. Ibid.
- 17. Op. Cit. (Hadley B. et al., 2016).
- 18. Op. Cit. (Lien EL et al., 2018).
- Richard C et al., 'Evidence for the essentiality of arachidonic and docosahexaenoic acid in the postnatal maternal and infant diet for the development of the infant's immune system early in life', Appl Physiol Nutr Metab., vol. 41, no. 5, pg.461-475, 2016.
- Tounian P et al., 'Why to care about lipid deficiencies in paediatrics?', Réalitiés Pédiatriques, 2019.

- 21. Brenna J et al., 'Arachidonic acid needed in infant formula when docosahexaenoic acid is present', Nutr Rev., vol. 74, no.5, pg. 329-326, 2016.
- Crawford M et al., 'The European Food Safety Authority recommendation for
 polyunsaturated fatty acid composition of infant formula overrules breast milk,
 puts infants at risk, and should be revised', Prostaglandins Leukot Essent Fatty
 Acids, vol. 102-103, pg. 1-3, 2015.
- 23. Koletzko B et al., 'Should infant formula provide both omega-3 DHA and omega-6 arachidonic acid?', Ann Nutr Metab., vol. 66, no. 2-3, pg. 137-138, 2015.
- 24. https://pubmed.ncbi.nlm.nih.gov/31665201
- 25. Ameur A et al., 'Genetic adaptation of fatty-acid metabolism: a human-specific haplotype increasing the biosynthesis of long-chain omega-3 and omega-6 fatty acids', American journal of human genetics, vol. 90, no. 5, pg. 809–820, 2012.
- 26. Schaeffer L et al., 'Common genetic variants of the FADS1 FADS2 gene cluster and their reconstructed haplotypes are associated with the fatty acid composition in phospholipids', Human Molecular Genetics, vol. 15, pg.1745–1756, 2006.
- 27. Op. Cit. (Lien EL et al., 2018).
- 28. Op. Cit. (Colombo J et al., 2017).
- 29. Op. Cit. (Richard et al., 2016).
- 30. Lepping R et al., 'Long-chain polyunsaturated fatty acid supplementation in the first year of life affects brain function, structure, and metabolism at age nine years', Developmental Psychobiology, vol. 61, pg. 5-16, 2019.







CUSTOMIZED SOLUTIONS

EXPERT SERVICES

At DSM, we pride ourselves on collaborating with customers who want to innovate the best products on the market, **because where others see products, we see purpose.**

Partner with DSM to develop sustainable, science-backed infant nutrition products.

Connect with a DSM expert to get started

Disclaimer

This publication does not constitute a recommendation or guidance for decisions concerning the purchase, use or application of products and does not relieve the user of the product of the obligation to undertake its own suitability, performance or quality testing. It is provided on an "as is" basis. Although the information set forth in this publication is presented in good faith and believed to be correct, DSM Nutritional Products AG and its affiliated companies (hereinafter "DSM") makes no representations or warranties, either express or implied, of merchantability, fitness for a particular purpose or of any other nature with respect to information or the products to which information refers. No information set forth in this publication constitutes a solicitation or offer, or invitation to conclude any legal act of any kind whatsoever. The content of any purchase contract (I.E. Technical data, price and applications of the products of DSM) concerning the purchase of DSM products is constituted only by the purchase agreement as such and integral parts thereof (specifications in this publication never form part of a contract). All trademarks, product names, symbols and graphics appearing in this publication are the property of DSM unless indicated otherwise. All DSM trademarks are either registered trademarks or trademarks of DSM group of companies in the Netherlands and/or other countries. No license to or right in any such trademarks, trade names, trade secrets, products or other proprietary rights of DSM is granted or conferred to any party without a written agreement. © DSM Nutritional Products Ltd 2022.

